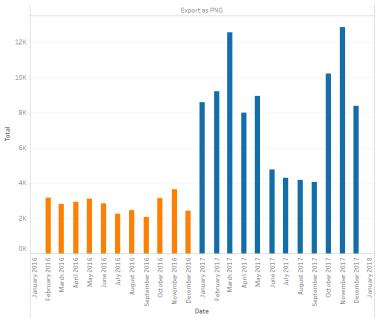
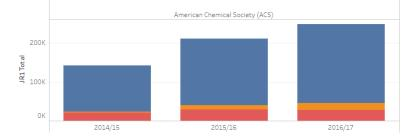
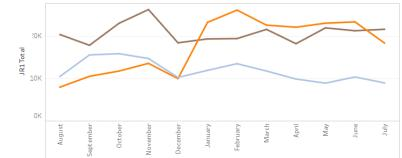
Jisc









21/11/18

The role of usage data in informing decision making processes, engaging stakeholders and assessing value Laura Wong, library analytics services analyst, Jisc



E-resource usage data provides...

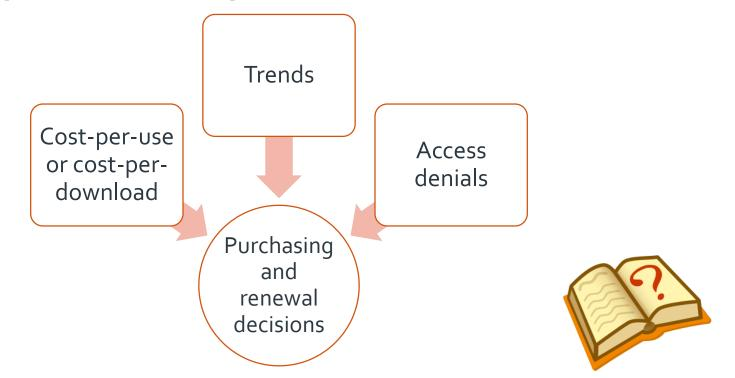
- »evidence to back up decisions and support cases
- >> metrics used in reporting and monitoring
- »additional source of information
- which then enables and supports...
- »informed collection development decisions
- >informed discussions
- »new insights and a different perceptive



- »Stats need to be interpreted to provide useful information
- »What is being counted? What is the unit of use?
 - > click, download, search, view etc.
- »What does that count mean?
 - > Add context
 - > Make comparisons
- »Not used in isolation usage data needs to be used alongside other data, information and knowledge

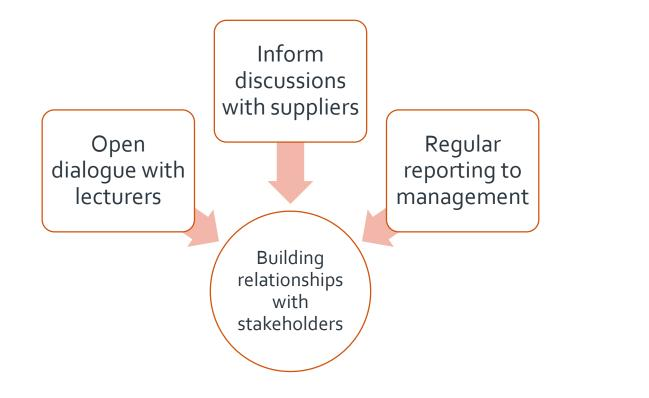


What to buy, what to keep and what to cancel





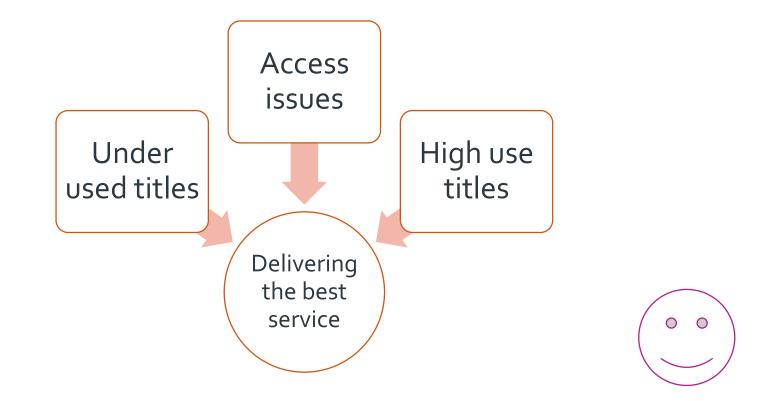
Engaging stakeholders



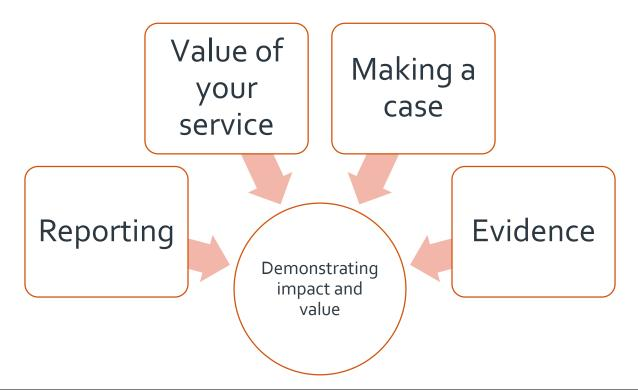




Feedback and evaluation









Using JUSP to improve collection management and strategy

- » Regularly collected and monitored usage but asked could we make better use?
- » Systematic journals review
 - > Identified low use titles for review
 - > Calculated cost per use
 - > Considered factors such as impact, subject, cost and format
 - Consulted with academics
- » Saved money and re-allocate budget to more relevant resources

» <u>https://jusp.jisc.ac.uk/docs/case5.pdf</u>



SUPPORT 🔻

JUSP

ABOUT JUSP 👻 EVENTS & TRAINING PARTICIPANTS JOIN JUSP 🔽

NON-UKFED LOGIN Ð PORTAL 🔊

Loberts red water

December

A Dummy Institutio

Journal Usage Statistics Portal

JUSP gives librarians a simple way of analysing the value and impact of their electronic journals, books and databases through accurate and comparable usage statistics. JUSP saves academic libraries time and duplicated effort by providing a single gateway for them to access their usage statistics from participating publishers.

Access the Portal D Learn more Learn more Learn more Collect Learn more Learn more Learn more Report

Practical challenges of working with usage data

Challenges	JUSP
Collection – time and effort required to collect data	Collects on behalf of libraries Single point of access
Collation – time and effort required to process data for analysis	Aggregates and summarises Supports Jisc Collections
Consistency – reliability of data	Standards based (COUNTER) Central point of contact, expertise and support
Context – combining and matching with other information	Export data Core journal titles and KB+ Usage profiling/benchmarking
Communication – engaging others	Community, support and training Data visualisations

Jisc



»Joining information - <u>http://jusp.jisc.ac.uk/join/uk-academic-libraries/</u> »Can JUSP help? - <u>http://jusp.jisc.ac.uk/docs/Can_JUSP_help.pdf</u>

»Use cases - http://jusp.jisc.ac.uk/use-cases/

»Case studies - <u>http://jusp.jisc.ac.uk/case-studies/</u>

»Video guides - <u>http://jusp.jisc.ac.uk/screencasts/</u>

»Webinars and slides - https://jusp.jisc.ac.uk/events-training/

> JUSP for further education - 16 Jul 2018



Contacts

Any questions about JUSP

Any other questions about Jisc and Jisc services

»<u>help@jisc.ac.uk</u>

» Mention JUSP

» Contact your Jisc account manager

» <u>https://www.jisc.ac.uk/contact</u> /your-account-manager